

CONTENTS

- 1 Introduction
- 2 Logo
- 3 Colour
- 4 Typography
- 5 Tone
- 6 Keywords
- 7 Imagery



Rainforest Builders is a small construction company specializing in unique buildings to fit unusual spaces and situations.

The company is very versatile and able to undertake projects such as building a home or cabin on an island off the west coast of British Columbia, creating a patio office in an urban backyard, building an animal shelter, a large span barn or a small cover for a well-head.

Each project depends upon a unique and dynamic relationship between home owner and builder.







The Rainforest Builders logo contains a logomark and logotype displayed on a moss green background.

As the company specializes in shelters of various types; homes, barns, sheds and cabins, the black curve of the logomark symbolizes a shelter and so the words of the logotype are sheltered by the logomark.

The name of the company reflects the temporate rainforest of coastal B.C. and the colour green reminds us of the abundant moss and ferns.



The primary logo of the company is the full logo displayed on a moss green background. This is the preferred logo on all media.



A secondary logo displays on a cedar red background. This reminds us of the rich colours of the cedar tree and many other species in the B.C. rainforest.




In situations where there is a colour background that does not suit either the green logo or the red logo then the black and white logo can be used.



A clear space must be placed around the logo as inidicated by the graphic above. The clear space, X, is determined as 1/4 the length of the logomark. Clear space X is to be maintained on all four sides of the logo in all situations.

The minimum size of the logo shall be 25 mm wide. A maximum size limit to the logo should be maintained at 70 mm.



FAVICON

The Rainforest Builders favicon will be displayed as the logomark with a moss green circular background.



DON'T

Remove, redesign, tilt or resize the logomark.



DON'T


Change the fonts or size of the logotype.



LOGO WITH TAGLINE




Thoughtful, well built, unique projects




MOSS GREEN

RGB: 102.204.51 CMYK: 50.0.75.20 HEX #66cc33 Pantone: 360C



CEDAR RED

RGB: 153.51.51 CMYK: 0.67.67.40 HEX #993333 Pantone: 704C



PURE BLACK

RGB: 0.0.0 CMYK: 0.0.0.0 HEX #000000 Raleway light: text

The primary typeface chosen for the Rainforest Builders brand is Raleway.

ABCDE abcde

12345

Raleway was created by

Matt McInerney, Pab-

lo Impallari, and Rodrigo Fuenzalida as part of the

League of Moveable Type.

Raleway black: headings

ABCDE abcde

12345

This is a free and opensource type foundry hoping to offer a free set of high-quality fonts.

theleagueofmoveabletype.com

Raleway is a clear, legible typeface that is suitable in all forms of media.

Two additional fonts have been chosen to be used but only in the Rainforest Builders Logotype.

Apple Chancery

As the primary serif font we have chosen Apple Chancery to indicate the unique portion of the company.

Georgia

Georgia is the secondary serif font chosen to indicate the type of business.

Rainforest Builders wishes to maintain a thoughtful environment in all projects undertaken.

We believe local building code rules are generally established with very good underlying reasons and so all projects will be built to these local codes. We also believe that using sub standard materials will result in a sub standard product.

Because of the unique individualized nature of the projects undertaken there must be a close working relationship between home owner and builder. construction, shelter, barn, cabin builders, renovation, animal shelters, island builders. Rainforest Builders is a construction company and so keywords in our sphere are:

garage building, garage construction, container home builders, cost of building a garage, construction cost estimator, construction estimator, platform framing, patio construction, porch builders, building a house from scratch.

Having undertaken an evalution of other keywords that may be helpful in identifying future clients we could use the following words to gain attention:

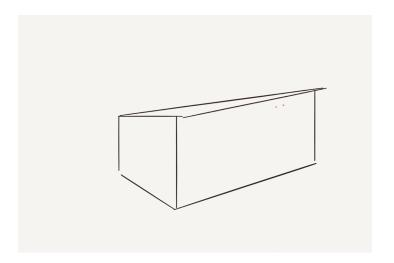


From Ground Work





To Finished Project



From Concept





To Completion

GUIDELINES FOR PHOTOGRAPHS

- Use high quality photographs.
- Include original design and colour ideas if possible.
- Focus on the completed project.

